Power Line Systems

IT'S ALL ABOUT YOUR POWER LINES

2015 PLS-CADD Advanced Training and User Group

What's New in PLS-POLE

by

Erik Jacobsen

Power Line Systems, Inc.



IT'S THE SOLUTION

Framing – What is it?

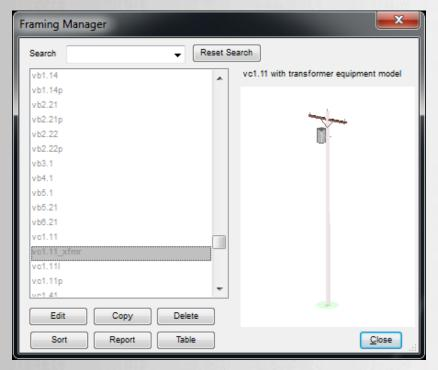
- Reusable bundle of elements and insulators
 - Arms, guys, equipment, etc.
 - Insulators
 - PLS-CADD Insulator Link
 - "Everything except the pole"





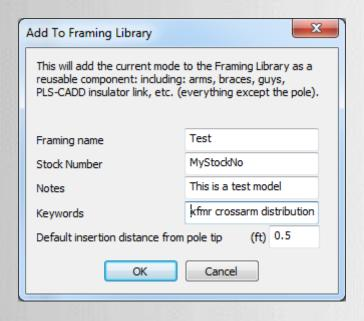
The Framing Manager

- Components/Framing/Manager
 - Create and manage framings



Create a Framing

- Drag'n'Drop .pol file into Framing Manager
- Components/Framing/Add Current Model



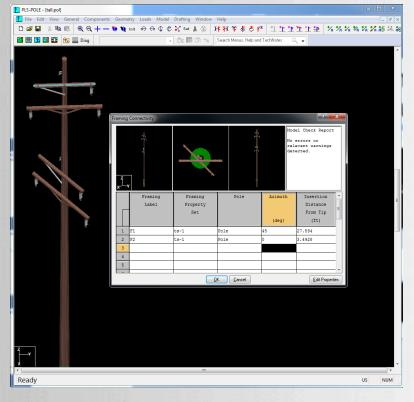
Add Framing to a Model

- Drag'n'Drop from Framing Manager into the model
- Geometry/Framing/Add
- Add Element Toolbar button



Rotate Framing

 Specify an azimuth angle to rotate the entire Framing around the pole



Edit Framing Component

- Framing Manager "Edit" button
 - Will impact all uses of this Framing
- Geometry/Framing/Explode
 - "Drop element" for uStation folks
 - Any changes only impact this instance

Framing and Component Libraries

- Framing has "Library Independence"
 - Change to library does not impact Framing
 - Only need .FRM file
- Use Components/Framing/Update Component Library to make Framing library reflect changes in a component library

Framing Wizard

- File/New/Framing Wizard
 - 4 clicks to make a full fledged M4 pole model
 - Insulator Link included so ready to spot in PLS-CADD

Advanced Sag & Tension **Materials Management NESC** LiDAR Modeling CSA Structural Analysis Pole Analysis CENELEC **Transmission NERC** Ratings Line **Project Estimating** Any Questions? ASCE Vegetation Management Storm Hardening 1000+ Users in 100+ Countries $S \cdot I N C \cdot$ Line Ratings Madison, Wisconsin 53705, USA Phone: 608-238-2171 Fax: 608-238-9241 info@powline.com www.powline.com