2017 PLS-CADD Advanced Training and User Group Update on ASCE and NESC **Codes and Standards**

by Otto J. Lynch, P.E. Power Line Systems, Inc.



IT'S ALL ABOUT YOUR POWER LINES



IT'S THE SOLUTION

Executive Summary - ASCE


- 2 Standards Committees
 - Directly Under ASCE Structural Engineering Institute (SEI)
- 6 Task Committees
 - Under Electrical Transmission and Substation Structures (ETS) Committee
 - Chair Ron Carrington
- Triennial ASCE/SEI ETS Conference



ASCE 48 – Tubular Steel Structures

- Chair Ken Sharpless
- On track for Publication in 2017 (Mostly).






ASCE 48 – Tubular Steel Structures

- What to look for:
 - Aesthetic design
 - Expanded Appendix
 - Unloaded member fatigue
 - Shaft to baseplate issues
 - Connections





ASCE 10 – Lattice Steel Structures

- Chair Bob Nickerson
- ASCE 10-15 PUBLISHED!!!
 - Order from ASCE Bookstore
 - <u>http://www.asce.org/templates/publications-book-detail.aspx?id=12069</u>
- What to look for:
 - Additional definitions and equations
 - Post angle member splices, welded angles
 - Commentary Climbing and Fall Protection
 - Appendix C Guidelines for Existing Towers
 - 12 sections
 - Historical Material Specs
 - Original Compression Curves





ASCE 10 – Lattice Steel Structures


- New Committee Formed for 2020 Edition
 - First meeting in Ft. Worth March 22nd and 23rd, 2016
 - 2nd meeting in Kansas City October 4th and 5th, 2016
 - Last meeting in Houston May 23rd and 24th, 2017
- 5 Working Groups
- Currently have 49 Change Proposals
- No Change Proposals Accepted After October, 2017





ASCE 74 – Guidelines for Structure Loadings

- Chair Frank Agnew
- Blue Ribbon Panel Review Nearly Complete
- Publish target 2017 (?)
- What to look for:
 - Complete rewrite of 3rd Edition
 - Updated wind and ice maps
 - New high-intensity wind numbers
 - New gust-response factors
 - New height adjustment factors
 - Pre-standard appendix






ASCE 123 – Concrete Poles

- Co-Chairs Doug Sherman & Wes Oliphant
- Latest document published 2012.
 - No recent activity.
 - No modifications anticipated.





ASCE 113 – Substation Design

- Chair George Watson.
- 1st edition released several years ago.
- 2nd revision currently being worked on.
- 2017 Publish Date
- Numerous working groups
- What to look for:
 - Resolution of wind map selection
 - ASCE 7 2005 or ASCE 7 2010? Or ASCE 7 2016.
 - New section on foundation design issues





ASCE 113 FRP (Fiberglass)

- Chair Galen Fecht
- Original manual released 2003
 - Renewed committee activity in 2013
 - Complete
 - Blue Ribbon Panel review nearly complete
- Publication in 2017
- What to look for:
 - Updates to reflect maturing industry
 - Updated design considerations
 - Deflections
 - Foundations
 - Hardware





ASCE Wood Structures

- Chair Jim McGuire of Great River Energy
- 1st Edition
- Editorial Review Complete
- Blue Ribbon Panel Selected
 - Awaiting ASCE Executive Committee Approval
- Fully Anticipate 2017 Publishing





ASCE Wood Structures

- What to look for:
 - Preface
 - Definitions
 - 1 Structural Configurations and Pole Applications
 - 2 Initial Considerations
 - 3 Materials
 - 4 Design
 - 5 Connections
 - 6 Foundations
 - 7 Manufacturing and Quality Assurance
 - 8 Assembly and Erection
 - 9 Inspection, Maintenance and Repair
 - Appendix A Resiliency of Wood Pole Overhead Lines
 - Appendix B Examples Wood Pole Design
 - Appendix C Laminated Wood Poles
 - Appendix D Quality and Strength Assessment Tools and Devices
 - Appendix E Examples Foundations
 - Glossary
 - Notation
 - Bibliography (References)





ASCE Gene Wilhoite Award

- The award was approved in 1990 to honor Gene M. Wilhoite for his commitments to the electrical transmission industry, his efforts to further the design of transmission line structures, and his exemplary ethical and professional standards. The award was funded by friends and associates of Gene.
- The award is given to an individual for significant contribution to the advancement of the arts and science of transmission line engineering.
- 2015 Doug Sherman
- 2016 Dana Crissey







ASCE Aesthetic Structures

- Chair Mike Khavari
- First "brainstorm" meeting held in Tucson.
- Three subsequent face-to-face meetings
- Biweekly Conference Calls
- Developing White Paper
 - Guidelines to Consider
- Publish in 2017





Aesthetic Competition Series

- Aesthetic Competition Series
 - (Formerly NATSAC)
- An Open Competition for Aesthetic Designs of Power Delivery Structures
- Open to anyone
 - Professionals
 - Students
 - Teams encouraged!
- See <u>www.aestheticcompetition.com</u>
- OPEN FOR SUBMISSIONS!!!!







Aesthetic Competition Series

- Engineering Based
- Two stage process
- Stage 1 Preliminary Submittal
- Preliminary written description of the design concept (contemplated materials to be incorporated into the design, finishes, etc.)
- 2. Preliminary concept Sketches/Drawings the proposed design.
- 3. Preliminary Structural Calculations and configuration dimensions, including electrical clearance measurements.











Aesthetic Competition Series

An Open Competition for Aesthetic Designs of Power Delivery Structures

Preliminary Designs Due June 30, 2017

25:15:53:26 Day(s) Hour(s) Minute(s) Second(s)

aestheticcompetition.co

0 0 0 0 0 0 0

ENTER THE COMPETITION



ASCE Electrical Transmission and Substations Conference

- 2018 Conference Atlanta, GA, November 4th 8th, 2018
- Chair Mike Miller
- Call for Papers is Out
- Abstracts due September 12th!
- http://www.etsconference.org/



ELECTRICAL TRANSMISSION & SUBSTATION STRUCTURES CONFERENCE 2018

ATLANTA, GEORGIA | NOVEMBER 4-8, 2018





2018



SAVE THE DATE



ELECTRICAL TRANSMISSION & SUBSTATION STRUCTURES CONFERENCE 2018

Atlanta, Georgia November 4–8

KEY DATES

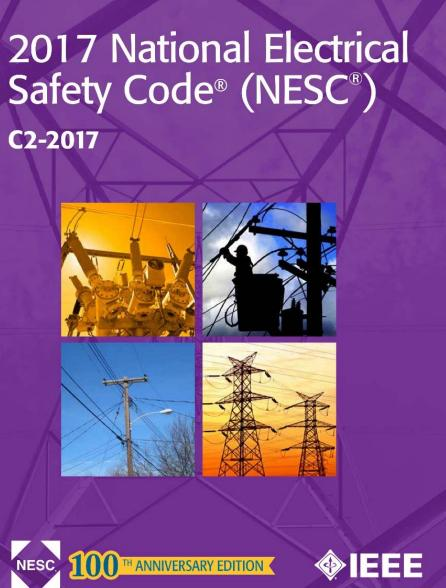
Abstracts due: September 12, 2017 Draft papers due: February 5, 2018 Final papers due: May 8, 2018



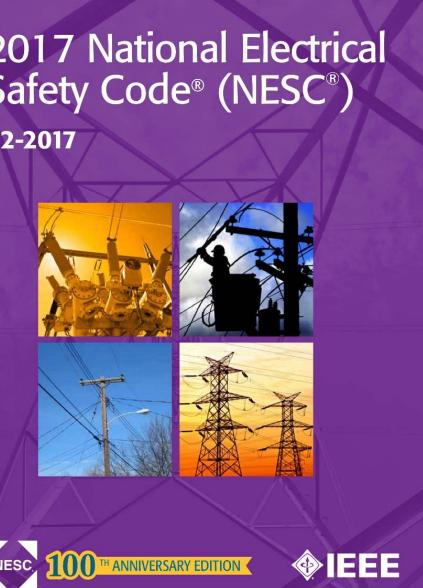
National Electrical Safety Code (NESC)

2017 Edition Published

- No Significant Changes to Structural
- 261H1c Limiting Cable Tensions
- 35% at initial tension without external loading
- 25% at final tension without external loading
- NOTE 1: Initial tension in this application is a conductor condition that exists immediately after installation. This condition exists before inelastic elongation, creep or stress relaxation occurs and before the conductor is subjected to external loads.
- NOTE 2: Final tension in this application is intended to be the tension that exists after long term creep and prior to ice or wind loading.

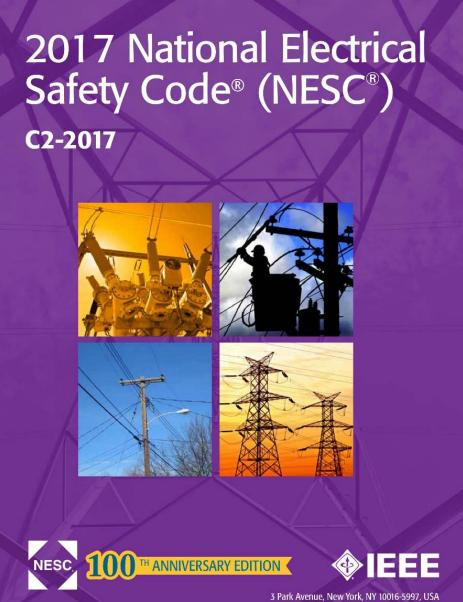






National Electrical Safety Code (NESC)

- 2022 Next Edition
- 15 July 2018
 - Final date to receive change proposals from the public for revision of the 2017 Edition of the NESC, preparatory to the publication of a 2022 Edition.
- http://standards.ieee.org/about/nesc



ANSI 05.1

- 2017 Edition Published
- Table 1 Adds MOE
- Different from REA 1724E-200 MOE
 - Values usually larger so poles will show less deflection and therefore lower stresses when using nonlinear anlaysis



or distribution

- not for duplication

O5 member copy

ASC

Complimentary

Wood Poles: **Specifications and Dimensions**

AMERICAN NATIONAL STANDARD FOR WOOD UTILITY PRODUCTS



ANSI 05.1-2017

ANSI 05.1

RUS 1724E-200 Values

Wood Material Properties (From file "c:\users\public\documents\pls\pls_pole\examples\rus structur 🛃 💡 💌

ANSI O5.1.2008 - American National Standard for Wood Poles and Wood Products

Wood Poles - Specifications and Dimensions

Code Letters used are per Section 7.5, Page 12

Fiber Strengths used are per Table 1, Page 14, and coincide with the fiber strength of those materials listed in REA Bulletin 1728F-700, 1993, REA Specification for Wood Poles, Stubs and Anchor Logs (Table 1, Page 35). RUS does not provide properties for Scots Pine and Interior North \vee

	Material Label	Modulus of Elasticity (ksi)	Design Stress MOR (ksi)	Weight Density (lbs/ft^3)	ANSI 05.1 Status	Allowable Shear Stress (ksi)	
1	SP-Southern Pine	1800	8	60	Included	NA	
2	DF-Douglas Fir	1920	8	60	Included	NA	
3	JP-Jack Pine	1220	6.6	60	Not Included	NA	
4	LP-Lodgepole Pine	1340	6.6	60	Not Included	NA	
5	NP-Red Pine	1800	6.6	60	Not Included	NA	
6	WP-Ponderosa Pine	1260	6	60	Not Included	NA	
7	WC-Western Red Cedar	1120	6	50	Included	NA	
¢		-		6		1	>

2017 ANSI O5.1 Values

Wood Material Properties (From file "c:\users\otto\documents\standar

ANSI 05.1.2017 - American National Standard for Wood Poles Wood Poles - Specifications and Dimensions Code Letters used are per Section 7.5, Page 12 Fiber Strengths (MOR) and Moduluses of Elasticity (MOE) use

	Material Label	Modulus of Elasticity (ksi)	Design Stress MOR (ksi)	Weigh Densit
1	SP-Southern Pine	2130	8	
2	DF-Douglas Fir	2380	8	
3	JP-Jack Pine	1220	6.6	l
4	LP-Lodgepole Pine	1660	6.6	[
5	NP-Red Pine	1470	6.6	[
6	WP-Ponderosa Pine	1260	6	[
7	WC-Western Red Cedar	1430	6	
¢				6

~

	and Wood Proo			^
3)	ANSI O5.1 Status	Allowable Shear Stress (ksi)	All Cor	^
60	Included	NA		
60	Included	NA		
60	Not Included	NA		
60	Not Included	NA		
60	Not Included	NA		
60	Not Included	NA		
50	Included	NA		~
		08	>	

Any Questions About ASCE / NESC / ANSI O5? Contact Otto J. Lynch, P.E. otto@powline.com (608) 663-1135



ELECTRICAL TRANSMISSION & SUBSTATION STRUCTURES CONFERENCE 2018 Hyatt Regency Hotel Atlanta, GA November 4–8



SAVE THE DATE

